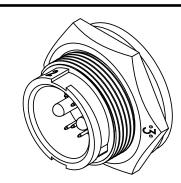
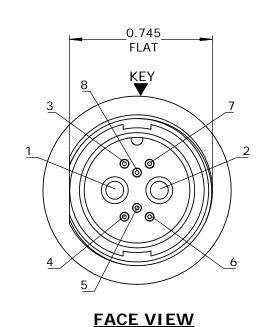
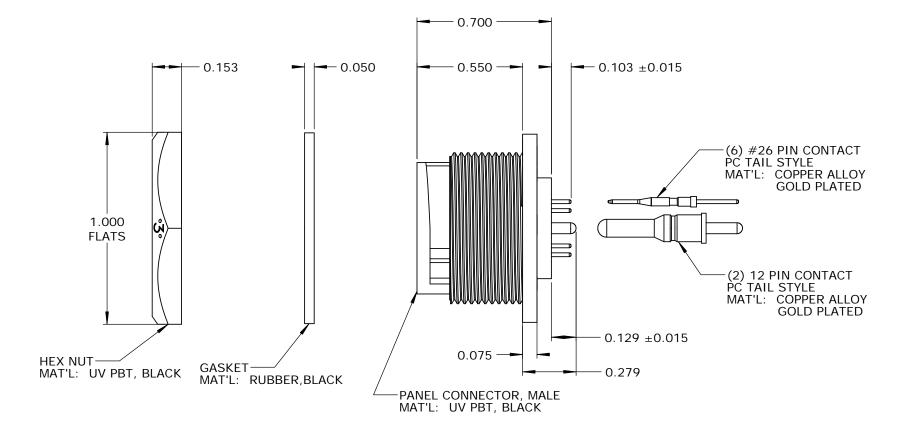
CUSTOMER PRINT

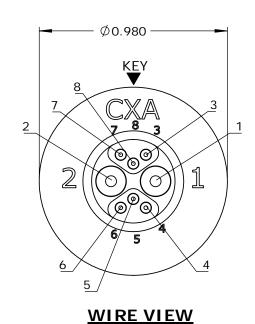
W4B81-8PG-300

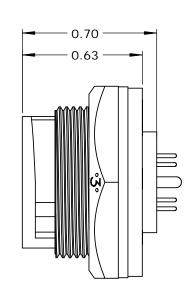
- 1. PARTS TO BE BULK PACKED.
 2. CONTACTS ARE INSTALLED IN CONNECTOR.
 3. ALL DIMENSIONS ARE FOR REFERENCE ONLY EXCEPT WHERE NOTED WITH TOLERANCE.

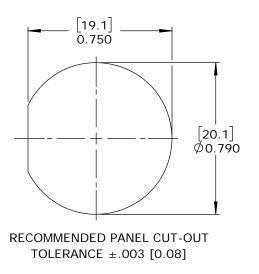












CUSTOMER APPROVAL

THIS DOCUMENT CONTAINS CONFIDENTIAL INFORMATION PROPRIETARY TO CONXALL CORPORATION. ANY REPRODUCTION, DISCLOSURE, OR USE OF THIS DOCUMENT /INFORMATION IS EXPRESSLY PROHIBITED UNLESS AUTHORIZED IN WRITING BY CONXALL CORPORATION.

APPROVED BY: __ DATE: __

ROHS COMPLIANT

Α	AB	05-09-	19 REL	EASE F	PER DOR 1	14-6281TC		
REV.	INIT.	DATE	DESC	DESCRIPTION				
ALL INFORMATION ILLUSTRATED IS THE PROPERTY OF "CONXALL CORPORATION." UNAUTHORIZED DUPLICATION OR DISTRIBUTION OF THIS DOCUMENT IS PROHIBITED.			ORIG. DRAWN BY: DATE: AB 07-17-14 CHECKED BY:			601 E. WILDWOOD VILLA PARK, IL 60181		
ALL UNITS ARE IN FEET, INCHES, FRACTION OF INCHES AND DECIMALS.			APPROVED BY:			PANEL CONNECTOR KIT (2) #12 + (6) #26 PIN CONTACTS, PC TAIL MULTI-CON-X. WEATHER RESISTANT		
			NTS	В	SHEET 1 OF 1	CUSTOMER: STANDARD PRODUCT		
= CRITICAL CHARACTERISTIC FLAG PER SPEC. XXXX			FILE: SAME A	AS P/N	DIRECTORY: SLW	PART NUMBER: W4B81-8PG-300	REV A	